

At a glance South Dakota & Nebraska

An economic development fact sheet // June 2015

NorthWestern^{*} Energy Community Works

Introduction

NorthWestern Energy is a major, regional provider of electricity, natural gas and related services to approximately 692,600 customers in Montana, South Dakota and Nebraska. Our electric system has more than 27,800 miles of transmission and distribution lines and associated facilities serving 297 communities and surrounding rural areas in Montana and eastern South Dakota. Our natural gas system includes approximately 9,605 miles of transmission and distribution pipelines and storage facilities serving 168 communities and surrounding rural areas in Montana, South Dakota and central Nebraska. NorthWestern Energy has approximately 1,604 full-time employees.

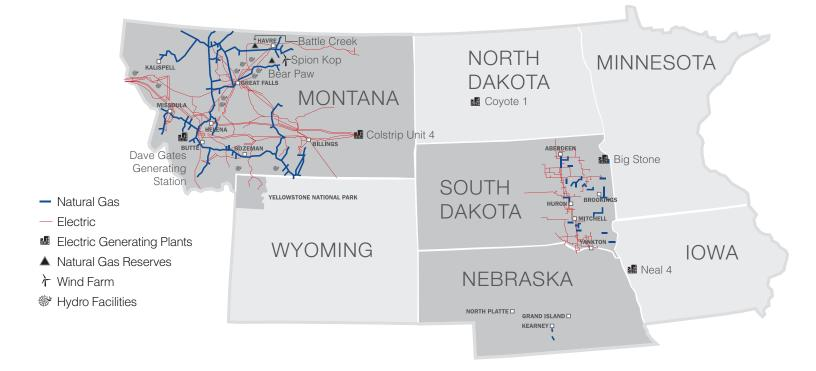
The South Dakota and Nebraska energy operations provide electric and natural gas distribution services to approximately 62,500 electric customers and 87,500 natural gas customers in the eastern half of South Dakota and in four Nebraska communities.

NorthWestern Energy is dedicated to providing safe, reliable and cost-effective energy and services to all of its residential, commercial and industrial customers.

Programs & Services

Listed below is a summary of NorthWestern's programs and services.

- Retail electric and natural gas distribution, transmission and supply services.
- Wholesale electric services.
- Business retention, business expansion and business creation through Economic Development resources.
- Online customer services including account access, service requests and bill payment.
- In South Dakota, we provide energy efficiency (Efficiency Plus E+) programs and rebates for a variety of commercial applications including high efficiency lighting, office equipment/appliances, heating/air conditioning equipment, insulation, variable frequency drives (VFDs) or more specialized measures.



System facts

SOUTH DAKOTA AND NEBRASKA OPERATIONS

South Dakota Electric & Gas Operations Area	Electric services to 25 counties in eastern South Dakota with a combined population of 226,200 (2010 census). Natural Gas services to 22 counties in South Dakota and Nebraska and a population of 357,507 (2010 census).					
Nebraska Gas Operations	Four cities in southcentral Nebraska					
Number of Employees	Approximately 331 employees in South Dakota and Nebraska					
Number of Customers and Types ¹	Total Residential Commercial & Industrial					
Electric	62,500	49,800	12,700			
Natural Gas (South Dakota & Nebraska)	87,500	76,300	11,200			
	Cities	Electric Service	Natural Gas Services			
	Aberdeen, SD	YES	YES			
	Brookings, SD	NO	YES			
NorthWestern serves 141 communities in South Dakota and four communities in Nebraska. In addition to the cities listed here, we also servenumerous small towns in South Dakota. Please consult NorthWestern Energy to determine if we serve your location.	Huron, SD	YES	YES			
	Mitchell, SD	YES	YES			
	Yankton, SD	YES	NO			
	Alda, NE	NO	YES			
	Grand Island, NE	NO	YES			
	Kearney, NE	NO	YES			
	North Platte, NE	NO	YES			
Electric & Natural Gas Retail Rates	South Dakota – Pricing for electric and natural gas retail services are established by tariffs filed with and approved by the South Dakota Public Utilities Commission. South Dakota has regulated natural gas and electric services. The supply portion of the bill for natural gas and the fuel and purchased power portion of the electric bill are subject to monthly tracker cost adjustments.					
	Nebraska – Pricing for natural gas retail services are established by tariffs filed with and approved by the Nebraska Public Service Commission. The supply portion of the bill for natural gas is subject to twice yearly fuel cost adjustments and is shown separately from the delivery charge. NorthWestern Energy's electric and natural gas tariff					

	ELECTRIC OPERATIONS
Service Area Size	25 counties in eastern South Dakota
Peak & Average Load	Peak demand was approximately 304 megawatts, the average daily load was approximately 180 megawatts, and more than 1.57 million megawatt hours were supplied to customers during 2014.
Generation and Supply	Own 210 megawatts of electric generation serving South Dakota customers from three coal-burning baseload plants, 150 megawatts from various natural gas and fuel oil peaking units. The utility also has 125 megawatts available from wind generation under a 20-year contract with four different PPA agreements; agreements with Basin Electric Power Cooperative for 15 MW firm in 2014 and 19 MW in 2015; and an agreement with Missouri River Energy Services for 30 MW firm capacity in 2016, 30 MW in 2017 and 35 MW in 2018. South Dakota has voluntary renewable standard of 10% of all retail electricity sold in SD will be renewable by 2015. In 2014, NorthWestern Energy had approximately 6 percent generated from renewable resources.
Distribution and Transmission Miles	3,500 miles distribution and transmission and 124 substations.
Transmission Interconnections	Transmission system has connections to the Mid-Continent Area Power Pool (MAPP), which is an area power pool arrangement consisting of utilities and power suppliers having transmission interconnections located in a nine-state area in the North Central region of the United States and in two Canadian provinces. The terms and conditions of the Mid-Continent Area Power Pool agreement and transactions between Mid-Continent Area Power Pool members are subject to the jurisdiction of the FERC. Along with WAPA and other MAPP members, the utility expects to join the Southwest Power Pool (SPP) regional transmission organization by October 2015.
Transmission Wholesale Rates	Transmission services for retail access are provided under the Federal Energy Regulatory Commission Electric Open Access Transmission Tariff, available online at www.northwesternenergy.com.

rates and an electric rate compared with other utilities in the U.S. are available online at www.northwesternenergy.com.

	NATURAL GAS OPERATIONS				
Service Area Size	We provide natural gas to approximately 87,500 customers in 60 eastern South Dakota communities and four southcentral Nebraska communities.				
Peak Load	For year-end 2014, our South Dakota supply deliveries were approximately 32.6 Bcf and for Nebraska, they were approximately 8.0 Bcf.				
Natural Gas Distribution & Transmission	We have 2,350 miles of distribution mains pipelines, 55 miles of transmission pipeline and 41 city gate stations.				
System Interconnections	Pipeline interconnections with Northern Natural Gas, Northern Border, Kinder-Morgan and Trailblazer.				
On System-Transportation	End-use customers can contract for on-system transportation services. On-system services include firm and interruptible distribution transport are regulated by the South Dakota Public Utilities Commission. Customers not interconnected with NorthWestern's regulated system negotiate rate. Customers with large loads and bypassable locations that are connected with the regulated system may receive rate deviation from the P				

¹Customer Counts are rounded totals as of December 31, 2014 and as published in NorthWestern Energy's 2014 10-K. Sources: NorthWestern Energy SEC filings and internal documents.

Rates

RELIABLE SUPPLY

NorthWestern Energy distributes electricity in South Dakota and relies on its own generation to provide a reliable supply and reasonable prices for its electric customers. Electric services to customers generally involve only one point of delivery and power supply source. Customers with special needs for redundant power sources will typically be responsible for additional costs related to redundant power delivery. If a project has special needs for redundant power sources, the developers must coordinate these with NorthWestern Energy and contact the utility early in the project development process.

NorthWestern Energy distributes natural gas to customers in South Dakota and Nebraska. Supply requirements are fulfilled through third-party fixed-term purchase contracts, natural gas storage services contracts and short-term market purchases. This supply flexibility or portfolio approach enables us to maintain a diversified supply of natural gas sufficient to meet our supply requirements.

Rates

The tariffs establish a range of service classifications for both electric and natural gas customers based on customer size and other circumstances. For customers who are not under the bundled tariffs, rates for transmission services are provided under a tariff filed with and approved by the Federal Energy Regulatory Commission.

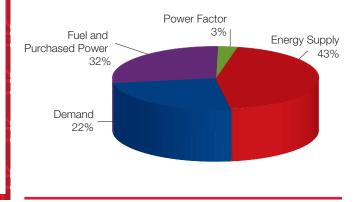
Electric Rates

Components displayed on the bill include: energy, demand, fuel and power factor. The fuel and purchased power portion of the bill is subject to a quarterly tracker cost adjustment. The table below shows these various billing components for a NorthWestern Energy commercial customer with a monthly usage of 14,000 kWh and 40 kW demand.

REGULATION

South Dakota utilities are regulated by the South Dakota Public Utilities Commission with respect to electric and natural gas service, territorial integrity, rates, terms and conditions of service, accounting records and other aspects of our operations. We have the exclusive right to serve an assigned service area in South Dakota comprised of 25 counties with a combined population of approximately 226,200 people according to the 2010 census.

The Nebraska Public Service Commission has jurisdiction over our natural gas operations in Nebraska. South Dakota NorthWestern Energy Commercial Customer Monthly Electric Billing Components January 1, 2015 Using 14,000 kWh & 40 kW Demand Per Month



Go to www.northwesternenergy.com for current electric and natural gas rates for residential and commercial customers.

Rates

NORTHWESTERN ENERGY'S SOUTH DAKOTA ELECTRIC COSTS BY SIZE AND CUSTOMER TYPE

	Resider	ntial	Commercial and Industrial							
				Rate 33		Rate 33		Rate 33		Rate 34
Monthly kWh		750		1,500		14,000		180,000		650,000
Peak Monthly kW Demand	N/A			0		40	500		1,000	
TOTAL ELECTRIC COSTS (Default supply, distribution, transmission & other charges)										
Annual Electric Cost	\$	936	\$	1,113	\$	16,200	\$	157,824	\$	450,456
Average Annual Cost per kWh for Supply and Delivery	\$	0.104	\$	0.098	\$	0.096	\$	0.073	\$	0.058
Average Monthly Cost	\$	78	\$	167	\$	1,350	\$	13,152	\$	37,538

¹Rates effective January 1, 2015; fuel and purchase power portion of bill is adjusted quarterly.

REGIONAL UTILITIES MONTHLY "BUNDLED" ELECTRIC BILLS - JANUARY 1, 2015¹

State	ate Utility Company			Industrial		
		750 kWh	1,500 kWh	14,000 kWh & 40 kW	180,000 kWh & 500 kW	650,000 kWh & 1,000 kW
COLORADO	Black Hills (formerly Aquila and UtiliCorp)	\$120	\$377	\$1,709	\$23,987	\$61,924
COLUNADO	Xcel Energy	\$81	\$147	\$1,333	\$16,327	\$41,410
	Ameren CIPS	\$69	\$142	\$1,257	N/A	N/A
ILLINOIS	Ameren IP	\$72	\$142	\$1,253	N/A	N/A
	Commonwealth Edison Company	\$102	\$179	\$1,440	N/A	N/A
	MidAmerican Energy - East System	\$67	\$120	\$753	\$8,176	\$24,789
IOWA	MidAmerican Energy - North System	\$73	\$143	\$913	\$9,938	\$31,153
	MidAmerican Energy - South System	\$73	\$150	\$909	\$9,096	\$28,111
KANSAS	Westar Energy-KGE	\$93	\$179	\$1,642	\$15,772	\$42,463
KANGAG	Westar Energy-KPL	\$93	\$179	\$1,642	\$15,772	\$43,071
MICHIGAN	Upper Peninsula Power Company	\$165	\$297	\$2,157	\$23,864	\$72,803
MICHIGAN	We Energies (formerly Wisconsin Electric)	\$119	\$257	\$2,077	\$21,507	\$59,994
	Minnesota Power Company	\$75	\$163	\$1,306	\$14,647	\$46,338
MINNESOTA	Xcel Energy (Northern States Power Company) (MN)	\$93	\$173	\$1,307	\$16,303	\$46,040
	Otter Tail Power Company	\$79	\$139	\$1,263	\$15,979	\$44,498
MONTANA	Montana-Dakota Utilities Company	\$63	\$97	\$1,026	\$12,365	\$37,139
WONTANA	NorthWestern Energy	\$87	\$188	\$1,531	\$18,394	\$53,781
NEBRASKA	Nebraska Public Power District*	NA	NA	NA	NA	NA
NORTH	Montana-Dakota Utilities Company	\$74	\$132	\$1,136	\$13,955	\$43,629
DAKOTA	Otter Tail Power Company	\$73	\$106	\$1,179	\$15,001	\$42,104
	Black Hills Power	\$113	\$183	\$970	\$19,761	\$58,780
0011711	Mid-American Energy	\$64	\$155	\$849	\$9,004	\$24,331
SOUTH Dakota	Montana-Dakota Utilities Company	\$78	\$145	\$1,125	\$11,927	\$38,812
	NorthWestern Energy	\$78	\$167	\$1,350	\$13,152	\$37,538
	Otter Tail Power Company	\$75	\$112	\$1,161	\$14,773	\$38,123
	Madison Gas & Electric Company	\$117	\$216	\$1,708	\$20,147	\$57,084
WISCONSIN	Xcel Energy (Northern States Power Company) (WI)	\$96	\$184	\$1,373	\$16,627	\$46,350
	Superior Water, Light & Power Company (Allete)	\$82	\$155	\$1,189	\$14,891	\$46,799
	We Energies (formerly Wisconsin Electric)	\$114	\$215	\$1,745	\$19,763	\$55,412
	Black Hills Power	\$101	\$183	\$1,692	\$20,720	\$61,910
WYOMING	Black Hills Power (Cheyenne Light, Fuel & Power)	\$115	\$227	\$1,924	\$21,071	\$58,278
	Montana-Dakota Utilities Company	\$77	\$104	\$1,113	\$12,191	\$34,992
NORTHWESTERN ENE	NORTHWESTERN ENERGY RAKING FOR UTILITIES SHOWN			19 of 31	8 of 28	7 of 28

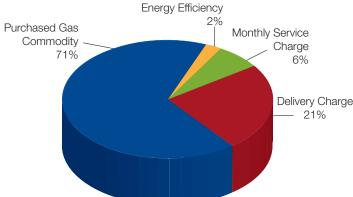
* Source: Edison Electric Institute Typical Bills and Average Rates Report Winter (January 2015). Monthly "bundled" costs for supply & delivery. NorthWestern Energy Rates are subject to a monthly supply change adjustment. * Nebraska Public Power District rates not available.

Rates

Natural Gas Rates

Customers see supply and delivery charges on their monthly bills. The NorthWestern Energy natural gas supply portion of the bill is subject to monthly cost adjustments in South Dakota and semi-annual adjustments in Nebraska. Current natural gas tariffs and natural gas service rules are available online at www.northwesternenergy.com.

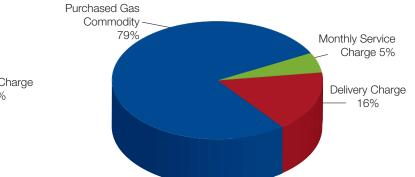
South Dakota NorthWestern Energy *Commercial* Customer Monthly Natural Gas Billing Components January 1, 2015 Using 200 Therms Per Month



The major pieces of a gas bill for a NorthWestern Energy small commercial natural gas customer using 200 therms a month and a residential customer using 100 therms a month are illustrated below.

Note: Usage varies between winter and summer months, depending upon the heating and water heating needs.

Nebraska NorthWestern Energy *Commercial* Customer Monthly Natural Gas Billing Components January 1, 2015 Using 200 Therms Per Month



JANUARY 2015 PER THERM SOLD TO RESIDENTIAL AND COMMERCIAL CUSTOMERS BY UTILITIES							
State	Residential	Commercial					
Colorado	\$0.79	\$0.77					
Illinois	\$0.73	\$0.68					
Iowa	\$0.75	\$0.66					
Kansas	\$0.92	\$0.87					
Michigan	\$0.86	\$0.77					
Minnesota	\$0.86	\$0.79					
Missouri	\$0.94	\$0.88					
Montana	\$0.83	\$0.84					
Nebraska	\$0.84	\$0.78					
NorthWestern Energy NE ²	\$0.85	\$0.72					
North Dakota	\$0.79	\$0.74					
South Dakota	\$0.77	\$0.65					
NorthWestern Energy SD ²	\$0.89	\$0.71					
Wisconsin	\$0.86	\$0.75					
Wyoming	\$0.85	NA					
AVERAGE FOR REGION	\$0.83	\$0.76					
TOTAL AVERAGE U.S.	\$0.95	\$0.82					
South Dakota - NorthWestern Energy ranking (compared to states listed above)	12 of 15	4 of 14					
Nebraska - NorthWestern Energy Ranking (compared to states listed above)	8 of 15	5 of 14					

¹ Source: www.eia.doe.gov. - US Natural Gas Sector Report for average cost of gas sold in January 1, 2015. ² Source: NorthWestern Energy internal documents. ³ Average for State Region is average for the 13 states listed (excludes NorthWestern Energy in NE & SD)

Economic Development

Economic vitality is crucial to the future of South Dakota and Nebraska, and for more than 100 years, NorthWestern Energy has held a strong commitment to the communities it serves. Community Works encompasses NorthWestern Energy's tradition of funding community activities, charitable efforts and economic development within its service territory. In 2014, NorthWestern Energy's Community Works programs provided about \$2.25 million in funds for community sponsorships, charitable contributions and economic development organizations in in Montana, South Dakota and Nebraska.

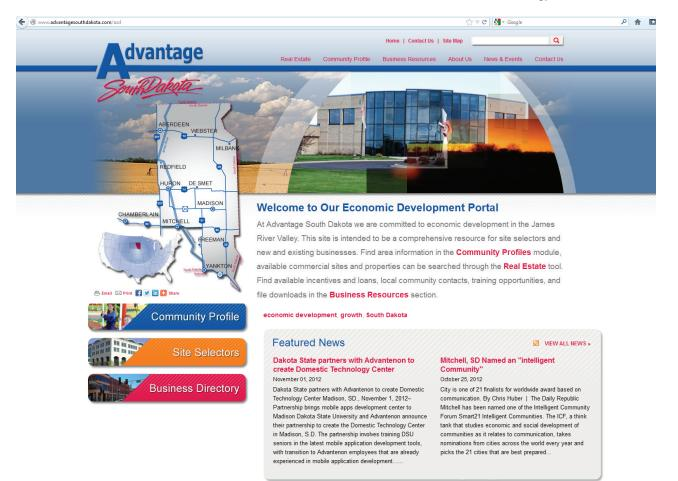
NorthWestern Energy is committed to serving as a meaningful and dedicated contributor to the economic development process and see our role as "energizing the economy in South Dakota and Nebraska." Our emphasis is on "Building for the future of South Dakota and Nebraska," and the mission of our Economic Development team is to help retain existing jobs in South Dakota and Nebraska, promote business expansion and recruit new businesses to the state. Our economic development employees assist site selection consultants, economic development agencies, government agencies, existing businesses and potential new businesses.

We are actively involved in economic development initiatives at the local, state, regional and national levels.

We can answer questions about:

- utility rates
- power reliability
- availability of utility services
- energy efficiency programs
- utility operations

Contacts for more information on any topic in this brochure or any other related subject are listed on the backside of this page. Information on our economic development activities is available online at: www.northwesternenergy.com.



As an economic development partner in our region, NorthWestern Energy is a sponsor of the Advantage South Dakota initiative which focuses on workforce attraction and recruitment of businesses in the James River Valley. Services have a social media emphasis, including a web portal for economic development information. The website is intended to be a comprehensive resource for site selectors and new and existing businesses looking for information on locating their business in the region. For more detailed information on this region of South Dakota go to: http://www.advantagesouthdakota.com/asd

Contact

Statewide Economic Development

Pamela Bonrud

Office: (605) 978-2990

Cell: (605) 321-4025

3010 West 69th Street Sioux Falls, SD 57108

514 North Main

Fax: (605) 978-2910 Email: pam.bonrud@northwestern.com

Gerald Bertsch

Office: (605) 995-4404 Mitchell, SD 57301 Cell: (605) 999-5787 Email: gerald.bertsch@northwestern.com

LOCAL

Grand Island, NE

Jim Hartman 515 W. 3rd Office: (308) 385-4514 Grand Island, NE 68801 Cell: (308) 383-8750 Email: james.hartman@northwestern.com

Kearney, NE

Mike Sammons1023 East 25thOffice: (308) 237-4123Kearney, NE 68848Cell: (308) 293-5401Email: mike.sammons@northwestern.com

North Platte, NE

 Brent Barker
 215 E. 5th

 Office: (308) 532-6911
 PO Box 1065

 Cell: (308) 530-2402
 North Platte, NE 69101

 Email: brent.barker@northwestern.com

Aberdeen, SD

Mike Williams113 S. Centennial St.Office: (605) 226-4174Aberdeen, SD 57401Cell: (605) 228-4150Email: mike.williams@northwestern.com

Brookings, SD

 Michael Cameron
 1232 22nd Ave. S.

 Office: (605) 692-2977
 Brookings, SD 57006

 Cell: (605) 695-3349
 Email: michael.cameron@northwestern.com

Huron, SD

Rick Hoffman600 Market StreetOffice: (605) 353-7527Huron, SD 57350Cell: (605) 354-4140Email: rick.hoffman@northwestern.com

Mitchell, SD

Craig Fergen514 North MainOffice: (605) 995-4410Mitchell, SD 57301Cell: (605) 999-4661Email: craig.fergen@northwestern.com

Yankton, SD

Brad Wenande313 Cedar St.Office: (605) 668-4609Yankton, SD 57078Cell: (605) 660-0643Email: brad.wenande@northwestern.com

Awards & Achievements

Public Utilities Fortnightly recognized NorthWestern Energy for the second year in a row as one of the **top 40 best energy companies** in the United States. The report compares shareholder value performance by looking at uniform data sets among the leading publicly traded electric and gas companies across a range of metrics.

NorthWestern Energy was among 53 companies nationwide to earn a top-tier brand honor from **Cogent Reports at Market Strategies International**, which surveyed utility customers to develop brand-trust scores. NorthWestern earned the top regional score for combined electric and natural gas utilities.

NorthWestern Energy earned an A rating from the **New York Stock Exchange's Corpedia** for its Code of Conduct and Ethics, putting NorthWestern in the top two percent of all energy and utility companies reviewed.

NorthWestern Energy received a high honor when the **Corporate Secretary Corporate Governance Award** program recognized our annual proxy statement as the best among small and mid-cap companies. NorthWestern had been a finalist for the top award in 2012 and 2013.

The **South Dakota National Guard and the Employer Support of the Guard and Reserve (ESGR) Pro-Patria Award** was given to NorthWestern Energy in 2014 for "exceptional support of national defense through leadership practices and personnel policies" in support of employees who serve in the National Guard and Reserves. The award is given to only one company annually.