AVAILABLE SPACE KODAK BUILDING



MIDDLEWAY, WEST VIRGINIA

LOCATION

Building Address - 1 Grace Street

Middleway, WV 25430

Located in City Limits - No

County - Jefferson

Located in Business/Industrial Park - No

Can the Building be Multi-Tenant - Yes

SIZE

Total Sq. Ft. - 325,000

Total Available Sq. Ft. - 325,000

Total Leased Sq. Ft. - 0

Acres - 270

Total Manufacturing Sq. Ft. - 275,000

Available Manufacturing Sq. Ft. - 275,000 or

Total Warehouse Sq. Ft. - 275,000

Available Warehouse Sq. Ft. - 275,000

Total Office Sq. Ft. - 40,000 (Includes 10,000 sq. ft. Lab space)

Available Office Sq. Ft. - 40,000

Total Other Sq. Ft. - 10,000

Available Other Sq. Ft. - 10,000

CEILING HEIGHT

Manufacturing Space - 10' thru 30' (16'-9" & 25'-10" 1940 Addition, 10' 1961 Addition, 22'-1" 1967 Addition, 28' 1969 Addition, 30' 1991 Addition)

Warehouse Space - Same as above

Office Space - 10'

Other Space -

SPECIFICATIONS

Can the Building be Expanded - Yes

Number of Additional Sq. Ft. Building can be Expanded -

Is There Additional Land Available - No

Number of Additional Acres - 0

Date of Construction - 1940 thru 1992

Dates of Expansion - Various

Date Vacated - August 2006

Floor Thickness and Composition - 6" reinforced concrete

Wall Composition - Block, brickfaced & metal

Wall Insulation (Thickness & Type) -

Roof Composition - 20 year EPDM Membrane

Roof Insulation (Thickness & Type) -

Column Spacing - 1940 Addition 24' X 25', 1961 Addition 30' X 30', 1967 Addition 34'-7" X 48'-7", 1969 Addition 38'-7" X 48'-8",

1991 Addition 25' X 31'-9"

Type of Sprinkler System (What Spaces Served) - Wet system serves entire facility; (2) 300,000 gallon storage tanks; (2) 400 gpm pumps

HVAC - (2) Nebraska Boilers (steam heat, chilled water for AC)

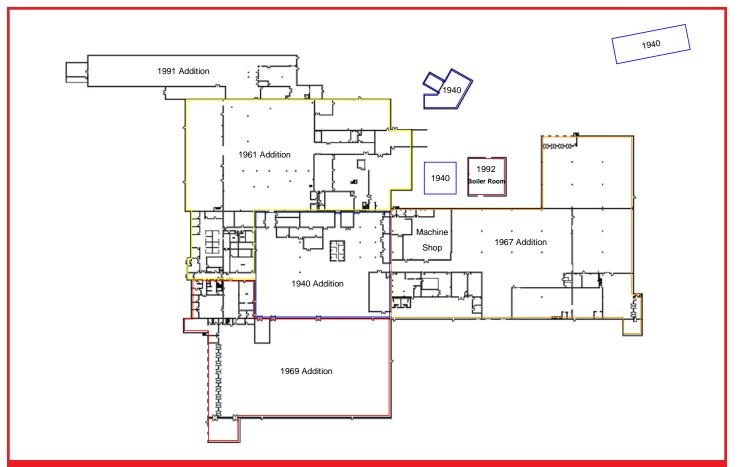
Type of Lighting in Manufacturing Space - High pressure sodium

Type of Lighting in Warehouse Space - High pressure sodium Number and Capacity of Overhead Cranes -

Number of Truck Docks - 17 w/levelers and seals

Number and Size of Drive-Through Bay Doors - (2) total, (1) 10' X 10'

& (1) 15' X 15'



FLOOR PLAN SHOWING ADDITION DATES (NOT TO SCALE)

Number of Parking Spaces - 301

Previous use of the Building - Lithographic Plate manufacturing Building use is Best Suited for - Manufacturing/warehouse

TRANSPORTATION

Interstate/4 Lane Highway - 6.5 miles to I-81 Interchange Exit 5 Commercial Airport - 52 miles to Dulles International Airport Railroad - None Railroad Siding - None

Navigable Waterway - None

On-Site Barge Facility - None

UTILITIES

Electricity - Allegheny Power Voltage - 13.2 kV, 9,500 kVA, 277/480 volts

Phase - 3

Gas - Mountaineer Gas Size of Service Line - 4" main Gas Pressure - 30 psig

Water - On site potable water treatment plant

Size of Service Line -

Static Pressure -

Residual Pressure -

Excess Capacity of Treatment Plant (GPD) - 750,000 total

Sewer - On site waste water treatment plant & Berkeley County Municipal Waste Sytem is close to property line Size of Service Line - Excess Capacity of Treatment Plant (GPD) -

Telephone Supplier - Frontier Communications

Switching - Digital

Broadband Service - Yes, (2) T1 Lines, (1) data, (1) phones

SALE/LEASE

Sale Price - \$6,250,000 Negotiable

Sale Terms - Negotiable Lease Price - For sale only Lease Terms - For sale only

Available Purchase or Lease Date - Immediately

FOR FURTHER INFORMATION CONTACT

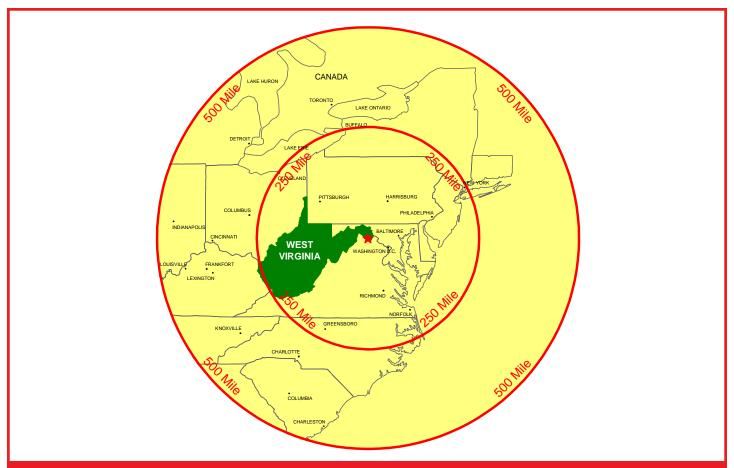
John Skoglin

CB Richard Ellis, Inc.

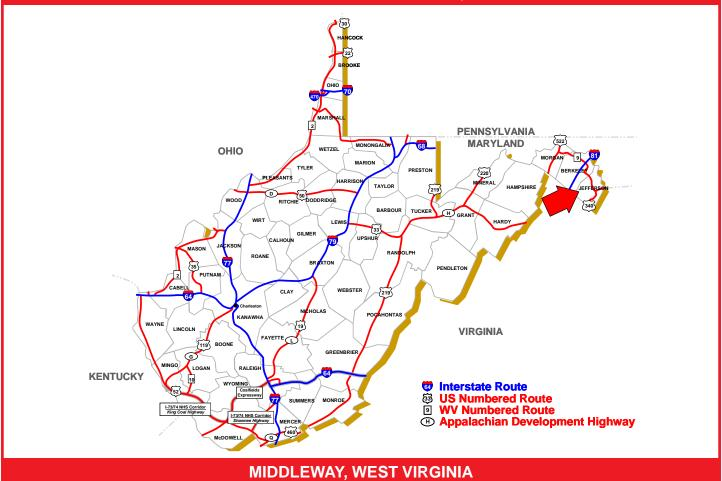
250 West Pratt Street, Suite 2000

Baltimore, MD 21201 Phone: (410) 244-3132 Fax: (410) 244-3101

E-mail: john.skoglin@cbre.com www.cbre.com/baltimoreindustrial



250 & 500 MILE RADIUS FROM MIDDLEWAY, WEST VIRGINIA





RECEPTION AREA



1ST FLOOR OFFICE SPACE CORRIDOR



TYPICAL OFFICE AREA



1ST FLOOR CONFERENCE ROOM



CAFETERIA



2ND FLOOR CONFERENCE ROOM



1940 ADDITION



1961 ADDITION



1967 ADDITION



1967 ADDITION



1969 ADDITION



1991 ADDITION



BOILER ROOM (1992 ADDITION)



BOILER ROOM SHOWING NEBRASKA BOILERS



MAINTENANCE SHOP



ELECTRICAL SUBSTATION ROOM